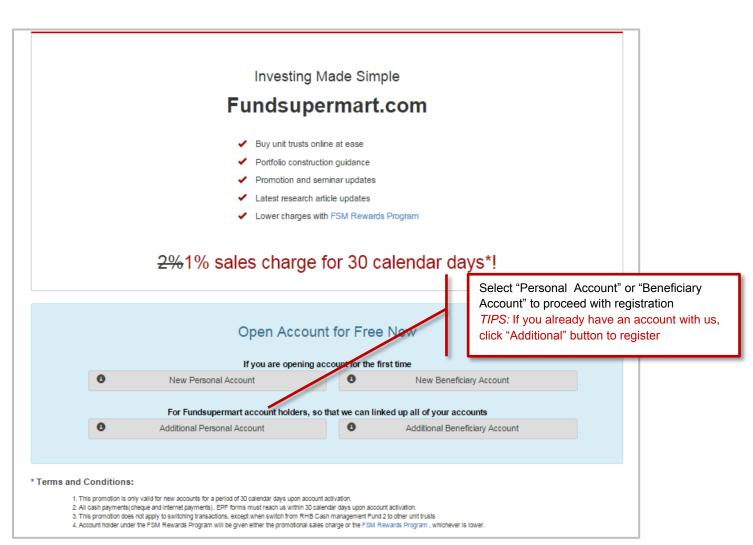
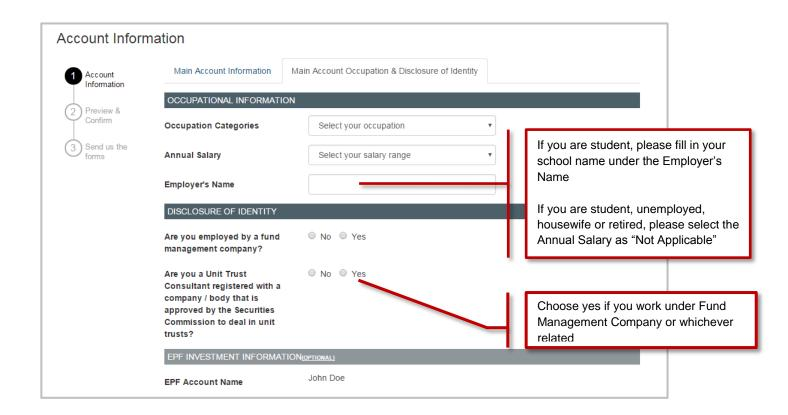
Account Opening

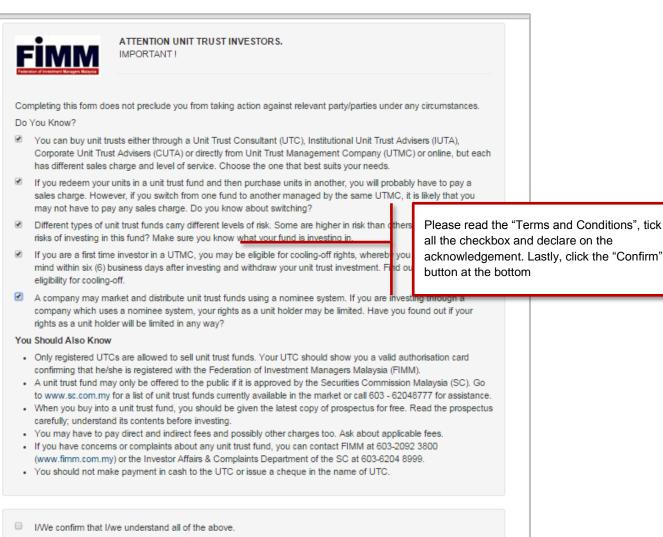




Step 2 **Account Information** Main Account Occupation & Disclosure of Identity Account Information ACCOUNT INFORMATION Preview & Confirm Account Type Please set your account login Personal name here. At least 8 Send us the Login Name John Doe alphanumeric Password Fill in each field accordingly Re-enter Password Password Reminder Question What is your mother's maiden name? Password Reminder Answer MARY MAIN ACCOUNT INFORMATION Salutation Mr. Name as in IC/Passport John Doe New IC ● 11111€



Name of Bank	k	Select your Bank	٧		
Bank Account Name John Doe		John Doe		Fill in your bank account details for crediting cheque proceeds or withdrawal	
Bank Account No		-		TIPS: However, you may skip this step to proceed and update the bank account details after your account has been activated	
SURVEY					
How did yo	u get to know about	Fundsupermart?(You ca	n choose up to two choices	s.)	
Referrals by Friends / Relatives			Search Engines		
☐ Newspaper			Social Media		
 Magazine (Fundsupermart or others) 		☐ Forums / Blogs			
Radio		Online News portals			
□ TV			☐ Financial related websites		
☐ Billboards or Lamp Post Banner		Online ad banners on other websites			
Seminars / Investment fairs / Events		Events	Email blast from other websites		
☐ Schools / Investment clubs		Others			
If you are re	eferred by friends/ rel	atives, please fill in their	details for them to receive	If you are referred by your friend / family, put	
Refno	M1234567	Name		their details in referral column TIPS: Refno format: M00XXXXX	
Back				Next	



Step 3

Send us the forms

1 Account Information

Preview 8 Confirm

3 Send us the forms

Thank you for choosing to invest with Fundsupermart!

PRINT FORM

In order for us to complete your application, please click on the 'Print Form' button below to print out the application form.

- 1. Please sign your printed application form.
- 2. Please submit a photocopy of your IC (both sides)/passport AND ANY ONE (1) of the following documents:
 - a. Bank Statement (Sample);
 - b. Utility bill (Sample);
 - c. EPF Statement (Sample) / i-Akaun-Profile Page (Sample) ; or
 - d. Driving Licence

*IMPORTANT: The name and address on the supporting documents should match the name and residential/ mailing address on your account opening form.

To complete your application, you are required to print and sign on the application form and then mail to us together with the supporting documents. Alternatively, you may fax the documents to us at 03-2148 7718 or email a scanned file to us at clienthelp.my@fundsupermart.com.

We will activate your account within 2 business days upon receiving your complete documents.

Once your account has been activated, you are required to click on the email email address before you are able to login into your investment account by upassword.

Please note that applications without the required documents or with incomp

Print Form (PDF *)

Please click "Print Form", complete it and email to us with the supporting documents (As stated).

Upon received the full documents, our client investment specialist will contact you for the account verification. Your account will be activated within 2 business days after verification done